Improving TCP Performance by Packet Buffering in Mobile IP Based Networks

Doo Seop Eom, Masashi Sugano, Masayuki Murata, and Hideo Miyahara

Abstract-It is well-known that TCP often experiences severe performance degradation in mobile networks since due to host mobility, packet losses not related to network congestion occur frequently. In this paper, we propose a buffering of packets at a base station to resolve such a problem. Our method can be used without sacrificing the scalability in Mobile IP based networks. For this purpose, we first investigate the performance of TCP without considering packet buffering through simulation experiments. Our results show that in most cases, the smooth handoff by the route optimization extension of the Mobile IP standard cannot prevent degradation of TCP performance in evens of handoffs, although it was originally intended to reduce the number of packets dropped during the handoff. It is also shown that in utilizing the route optimization extension, the TCP performance sometimes becomes worse even than the case of the base Mobile IP, if its smooth handoff fails to avoid losses of four or more packets during the handoff. Such results indicate that for TCP, the smooth handoff is not useful unless the route optimization extension supports a buffering method, which makes handoffs be transparent to transport layer protocols by recovering lost packets during the handoff. We next investigate the impacts of packet buffering on TCP performance. We modify the route optimization extension in order to support packet buffering at the base station, which only requires minor changes. Finally, we discuss some problems occurring when recovering the packets dropped during the handoff by the buffering method, and propose our solution.

I. INTRODUCTION

With recent remarkable developments of the wireless technologies and very fast proliferation of mobile hosts in past a few years, it becomes a realistic scenario that mobile host users can freely move from place to place while continuing communications. To support such a scenario in the Internet, the IETF (Internet Engineering Task Force) has designed a Mobile IP protocol. Mobile IP, acting as an inter-subnetwork handoff protocol within an IP layer, offers a mechanism for seamless handoff, but packet losses are still unavoidable in the mobile network environment when a mobile host user moves into another subnetwork from a current one [1]. The problem is that TCP, the upper layer protocol than IP, was not originally designed for such an environment. Since TCP interprets the packet losses as a sign of network congestion, packet losses due to handoff are also recognized as an occurrence of congestion. Then, TCP suffers from severe performance degradation especially when a mobile host user visits many subnetworks during the connection.

Such a problem was first pointed out in [2], and several research works have been followed. See, e.g., [3], [4], [5]. However, no easy solution is still available until now. Some solutions attempt to solve the problem by modifying TCP. One such a solution can be found in [6] where the TCP receiver on the mobile host explicitly notifies the handoff event of the TCP sender so that an appropriate action can be taken by the TCP sender. It avoids degradation of TCP performance because the TCP sender can know that the packet losses take place by the handoff event, not by the congestion occurrence. However, it apparently violates the layering concept of network protocol stack because the TCP receiver can never recognize the handoff event without help of underlying link or network layer protocol. Furthermore, the solution requires modification of TCP at both sides; not only at the TCP receiver of the mobile host, but also at the TCP sender connected to the wired–networks. It is very unlikely that such a modified version of TCP is installed on all correspondent hosts in the near future.

Another solution relies on the fast retransmit method implemented in TCP [2], which forces the mobile host to send three duplicate ACKs needed to initiate Fast Retransmit at the correspondent host as soon as it completes the handoff. By this mechanism, the correspondent host can successfully retransmit lost packets without waiting for long retransmission timeout due to coarse timer resolution. It also requires an indication from the lower link or network layer handoff protocol to notify the handoff event of the TCP receiver on the mobile host. But, modification of the TCP sender on the correspondent host is not necessary unlike the previous approach. The major problem is that this approach is useful only when one or two packets are dropped during the handoff and the number of packets arrived at the mobile host after handoff is too small to generate three duplicate ACKs [3]. Even in that case, the TCP sender performs unnecessary congestion control by throttling the congestion window of TCP.

We thus take another approach to pursue a seamless handoff in this paper. The seamless handoff gives an advantage that the upper layer protocols having been designed for wired networks can also be used on the mobile hosts without any modification. Currently, a most promising way to realize the seamless handoff is to store the packets at the base station as a provision for the dropping of packets during the handoff event. Here, we classify packet buffering methods into two categories; an unicast–based buffering method and a multicast–based buffering method. In the former method, only the current base station for the mobile host performs packet buffering. Immediately after the address of the new base station is informed to the previous base station, it forwards the buffered packets to the new base station to which the mobile host is connected after handoff.

On the other hand, in the multicast-based buffering method, all adjacent base stations of the current base station perform packet buffering with anticipation of future handoff of the mobile host. For this purpose, the packets destined for the mobile host are forwarded to all adjacent base stations in addition to the current base station by using multicasting routing. Therefore, there is no need to forward the buffered packets to the new base station at the time when the handoff actually takes place. It thus makes the handoff latency be shorter than that of

D. S. Eom is with Switching & Transmission Laboratory, ETRI

M. Sugano is with Osaka Prefectural College of Health Sciences, Habikino, Osaka, Japan

M. Murata and H. Miyahara are with the Graduate School of Engineering Science, Osaka University, Toyonaka, Osaka, Japan

the unicast-based buffering. However, the overhead of buffering is increased, and more complicated multicasting routing is necessary.

The packet buffering methods have already been addressed in past literature. One such an example can be found in the split-connection protocol [7], [8], in which an end-to-end TCP connection is broken into the wired part (the fixed host to the base station) and the wireless part (the base station to the mobile host). In the split-connection protocol and its variants [3], [9], [10], the unicast-based buffering is used because all information of the TCP connections (including the packets not acknowledged by the mobile host) opened at the current base station has to be handed over to the new base station when the handoff takes place. The snoop protocol is another example to use the buffering method [5], in which every TCP packet of both directions is monitored by the snoop agent in the base station for the purpose of local retransmissions to the mobile host. The authors incorporated the multicast-based buffering method to improve the TCP performance against the handoffs as well as the high error rate of wireless link. In [1], the authors investigated the impacts of the buffer size and beacon periods on the number of packets dropped during the handoff under the unicast-based buffering method, assuming the UDP connection.

However, all of those works only consider an intrasubnetwork handoff, which occurs within a subnetwork. That is, those did not investigate the impacts of packet buffering on the performance of TCP in Mobile IP based networks, which support inter-subnetwork handoff. We note that in the case of UDP, the main problem in packet buffering is whether the buffered packets are arrived at the mobile host within certain time, e.g., the time limit imposed by the playout buffer. Even if buffering methods fail to recover some of the dropped packets, other packets successfully recovered improve the performance of UDP. However, in the case of TCP, the problem is not simple due to its congestion control algorithm. For example, the performance of TCP could be further degraded by duplicate packets or re-ordering of packets, which possibly occur in utilizing buffering methods. As we will show later, some problems must be addressed to support buffering successfully. In the IETF, buffering at one or more foreign agents is currently under consideration for more robust packet delivery to the mobile host [11]. Our method presented in this paper can offer its solution.

In [12], the authors compared the above protocols with linklayer solutions using forward error correction (FEC) and automatic repeat request (ARO) techniques, for TCP over erroneous wireless link (without considering the handoff). They concluded that the most efficient one is a well-tuned link-layer solution which uses ACK of TCP for avoiding unnecessary TCP-level packet retransmissions and selective ACK for efficient retransmission over the wireless link. It means that more complicated solutions such as the split-connection protocol are not necessary. However, it implies that the TCP performance degradation due to handoffs should also be handled independently of higher layer protocols so that it naturally fits into the layered structure of network protocols. Therefore, we believe that by combining a well-tuned link-layer solution and the buffering method that we address in this paper, two causes of the TCP performance degradation in mobile environments can be resolved most efficiently. Then, the existing upper layer protocols than IP can be

used on the mobile host without any modification. Assuming that a well–tuned link–layer solution is supported to handle the high error rate of the wireless link, we focus on the effective buffering method to handle handoffs in the current paper.

This paper is organized as follows. In the next section, we present a brief overview of the current Mobile IP standard and our proposal to support packet buffering in Mobile IP based networks. In Section III, through the simulation, we first investigate the performance of TCP in Mobile IP based networks without considering buffering of packets. We then investigate the impacts of buffering on TCP performance. In Section IV, we discuss some common problems of buffering methods, and then propose a solution to overcome those problems. Section V is devoted to concluding remarks.

II. PACKET BUFFERING IN MOBILE IP BASED NETWORK

In this section, we briefly summarize the current Mobile IP standard in Section II-A, and then present our proposal to support packet buffering in Mobile IP based networks in Section II-B. A simple analysis is also presented to estimate the buffer requirement necessary to recover all the packets dropped during the handoff. We consider the network configuration of the Mobile IP based network shown in Fig. 1, where we assume that the router in each subnetwork also plays the role of FA (Foreign Agent).

A. Overview of Mobile IP

We first provide an overview of the base Mobile IP protocol [13] which can support host mobility without modification to existing routers or correspondent hosts. We then describe the Mobile IP with route optimization extension which is designed to solve the well-known triangle routing problem [11], [14] in the base Mobile IP protocol. In this paper, we proceed our discussion without explaining the functional entities and terms adopted in the mobile IP specification. Refer to [13], [14] for more details.

In the base Mobile IP protocol, the HA (Home Agent) in the home network of the mobile host intercepts the packets destined for the mobile host using proxy ARP, and then delivers them to the mobile host's current attachment point to the Internet using a tunneling technique. The current attachment point is defined by an IP address called a *care–of address*. There are two different types of *care–of address*; a foreign agent *care–of address* is an address of a FA with which the mobile host is registered, and a co–located *care–of address* is an externally obtained lo-

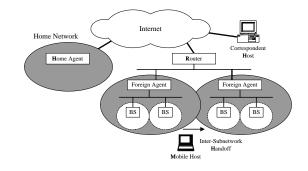


Fig. 1. Network configuration of Mobile IP based networks

cal address which the mobile host has associated with one of its own network interfaces. We assume the foreign agent *care-of address* in this paper. When a mobile host (MH) moves into a new foreign network, it receives an agent advertisement message including the *care-of address* (i.e., the address of the new FA) from the new FA. At this time, the mobile host can realize that it moves into the new foreign network, and then sends the registration request message requiring registration of the new *care-of address* to the new FA. The new FA relays it to the HA of the mobile host so that the HA delivers the packets to the new FA instead of the old FA.

In the route optimization extension [15], when the new FA receives the registration request message from the mobile host, it sends the binding update message to the old FA in order to inform the new *care-of address*, in addition to relaying the registration request message. Each time the old FA receives a packet from the correspondent host (CH), it has a responsibility to forward the packet to the new FA. Also, it sends the binding warning message to the HA because the correspondent host cannot know the new care-of address until the HA informs it. When the HA receives the binding warning message, it sends the binding update message to the correspondent host in order to inform the new *care-of address*. After receiving the binding update message, the correspondent host can send packets to the new FA instead of the old FA. By informing the old FA of the new careof address, the number of packets dropped during the handoff can be reduced because in general the new FA is likely to be farther from the HA than from the old FA. It is called a smooth handoff.

B. Proposed Protocol to Support Packet Buffering

The number of packets dropped during the handoff can be reduced by the smooth handoff. However, there is still a possibility that in–flight packets are dropped until the old FA receives the binding update message from the new FA. This packet dropping gives severe impacts on the performance of TCP in mobile networks, as having been explained in Section I. In the IETF, packet buffering at one or more FAs is discussed to resolve this problem [11].

We first consider the case where only one FA performs buffering. That is, only the current FA performs packet buffering with anticipation of future handoff of the mobile host. The current FA sends the buffered packets to the new FA when receiving the binding update message from the new FA. This method does not require any modification of the route optimization extension. It is because buffering is performed only at the current FA. However, there is a scalability problem in this method because FA must cover all the TCP connections of the mobile hosts communicating with the IP hosts at the outside of the subnetwork. As packet buffering is performed in parallel at more FAs, the scalability problem becomes more serious. It is also difficult to support the handoff between two cells in the same subnetwork (i.e., intra–subnetwork/local handoff) when buffering is performed at FA.

At the data link–layer, ARQ protocol uses the retransmission buffer to perform error control on the wireless link. It can be used for recovering the packets dropped during the handoff if buffering is performed at BS (Base Station) [1]. In that case, only the packets not acknowledged by the mobile host are for-

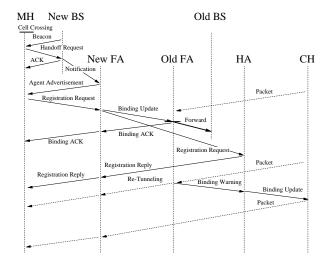


Fig. 2. Modification of the Mobile IP with route optimization extension to support buffering at a base station

warded to the new BS after handoff. That is, the mobile host never receives duplicate packets due to buffering. As will be shown in the next section, such duplicate packets trigger an unnecessary Fast Retransmit. Thus, the performance of TCP cannot be improved sufficiently by buffering solely. However, if buffering is performed at FA, such duplicate packets are unavoidable. It is possible that FA manages the buffer for recovering packet losses (due to handoff) by using the ACK of TCP, but monitoring of TCP ACKs introduces overheads at FA.

From the above reasons, we propose an unicast-based buffering method where buffering is performed only at the current BS. In this method, the packets buffered in the old BS are first sent to the old FA. After that, the old FA forwards them to the mobile host through the new FA. We note that in the route optimization extension, if the packets destined for the mobile host are wrongly tunneled to the old FA, it forwards those packets to the new FA by re-encapsulating them with the right care-of address (i.e., the address of the new FA). Therefore, the problem in the unicast-based buffering method becomes how the old BS sends the buffered packets to the old FA. For this purpose, we introduce the forward message (see Fig. 2), which serves as a linklayer control message between FA and BS. It contains the linklayer address of the mobile host to identify the buffered packets for the mobile host. When the old FA receives the binding update message from the new FA, it sends the forward message to the old BS to request forwarding of the buffered packets. When those packets arrive at the old FA, it can handle them as the packets wrongly tunneled to it. That is, it forwards the buffered packets to the new FA by re-encapsulating them with the address of the new FA. Therefore, with minor modification of the route optimization extension, the proposed buffering method can solve the problems that may happen when buffering is performed at FA.

On the other hand, the Mobile IP standard [13] recommends to limit the maximum sending rate of the agent advertisement message to once per second for reducing the network load caused by the agent advertisement message. Therefore, even if the agent advertisement message is broadcasted (or multi-

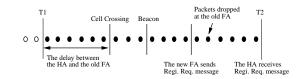


Fig. 3. Packets dropped during the handoff in the case of base Mobile IP

casted) at the maximum sending rate by the new FA, the mobile host cannot receive it during one second after moving into the new foreign network in the worst case. It means that during that time, in-flight packets destined for the mobile host are dropped because the mobile host cannot send the registration request message until receiving the agent advertisement message. For this problem, we incorporate a local handoff protocol in the route optimization extension as shown in Fig. 2. After receiving the beacon message which plays the same role as the agent advertisement message, the mobile host sends the handoff request message to the new BS. The new BS then sends the notification message to the new FA for requesting the agent advertisement message. Upon receiving the notification message, the new FA sends the agent advertisement message to the new BS. By this method, the mobile host can receive the agent advertisement message more quickly, compared to the method which periodically broadcasts the agent advertisement message to all of the BSs in the subnetwork. It is because the beacon message used in the local handoff protocol is usually much shorter than the agent advertisement message and thus its sending rate is much higher than the maximum sending rate of the agent advertisement message. When we compare the route optimization extension with the base Mobile IP in the next section, this method is applied to both of those protocols for fair comparison. Note that this cooperation with the local handoff is allowed in the Mobile IP standard [13].

We next consider the requirement on the buffer size to recover all the packets dropped during the handoff. We consider the case where the correspondent host sends packets to the mobile host through the TCP connection established between them. Then, by taking account of the sending rate of TCP and the period during which in–flight packets are dropped, we can approximately determine the number of packets dropped during the handoff as follows;

$$\min\left(\frac{mws}{rtt} \times t_{loss}, mws\right) \tag{1}$$

where

mws: the possible maximum window size of the TCP connection,

rtt: the round–trip time of the TCP connection,

 t_{loss} : the period during which in-flight packets are dropped. The period t_{loss} depends on the underlying handoff protocol. In the case of the base Mobile IP, as shown in Fig. 3, all the packets forwarded by the HA during the period from T1 to T2 are dropped at the old FA. Thus, we are able to determine t_{loss} for the base Mobile IP as follows;

$$t_{loss} = t_{delay} + t_{beacon} + t_{new_fa} + t_{ha} \tag{2}$$

where

 t_{delay} : the delay between the HA and the old FA,



Fig. 4. Simulation model

 t_{beacon} : the period from the time when the mobile host moves into the new foreign network to the time when it receives the beacon message from the new BS,

 t_{new_fa} : the period from the time when the mobile host receives the beacon message to the time when the new FA sends the registration request message,

 t_{ha} : the period from the time when the new FA sends the registration request message to the time when the HA receives it.

If we assume the non–overlapping cell case as the worst case, the maximum value of t_{beacon} is approximately determined as the period of beacon message. Similarly, we can derive t_{loss} for the route optimization extension as follows;

$$t_{loss} = t_{beacon} + t_{new_fa} + t_{old_fa} \tag{3}$$

where

 $t_{old_{-}fa}$: the period from the time when the new FA sends the binding update message to the time when the old FA receives it.

By comparing Eqs. (2) and (3), we can find that the value of t_{loss} is much larger in the base Mobile IP case than in the route optimization extension case. Since the old FA is always placed near the new FA, the value of t_{old_fa} tends to be very small. Thus, the difference between t_{loss} is approximately the twice of the delay between the HA and the old (or new) FA.

III. SIMULATION RESULTS AND DISCUSSIONS

In this section, we first describe our simulation model in Section III-A. We then show how the smooth handoff of the route optimization extension improves the performance of TCP by comparing with the case of the base Mobile IP protocol in Section III-B. We next investigate the impacts of packet buffering on the performance of TCP under our proposed protocol in Section III-C.

A. Simulation Model

We consider the network configuration shown in Fig. 1 for investigating the performance of TCP in Mobile IP based networks. We assume that 2 Mbps WaveLAN is used as the wireless access network to the Internet and the BS performs as a link-layer bridge between wireless 2 Mbps WaveLAN and wired 10 Mbps Ethernet. The fixed correspondent host is assumed to be connected to 10 Mbps Ethernet. For this configuration, we developed a simulation model shown in Fig. 4.

The delay taken to send a packet between adjacent FAs is set to 1 msec by considering 10 Mbps Ethernet. Similarly, the delay taken to send a packet between FA and BS is also set to 1 msec. According to the experimental results of [5], the maximum achievable throughput for the TCP connection in 2 Mbps

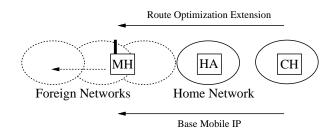


Fig. 5. Scenario to investigate effects of the smooth handoff

WaveLAN is about 1.6 Mbps in the presence of no packet loss. We use this result in determining the service rate of WaveLAN. Thus, the delay taken to send a packet between BS and the mobile host is determined by considering the packet size. It is necessary because WaveLAN is assumed to be a bottleneck link of the Mobile IP based network. Other delays such as the delay between HA and FA are dependent on the distance between the two nodes considered, which are modeled by the delay station as shown in Fig. 4.

We consider the scenario in which the fixed correspondent host transmits 1 Mbytes file to the mobile host using TCP and only one handoff event occurs during the file transfer. The maximum segment size and the maximum window size for the TCP connection are set to 1,024 bytes and 32 segments, respectively. The resolution of TCP timer is set to 500 msec. In our simulation experiments, we assume that there is no packet loss by network congestion or transmission error and packet loss takes place only due to handoff.

In [1], the authors investigated how the period of beacon message gives the impacts on the number of packets dropped during the handoff by using WaveLAN. The number of dropped packets decreases as the period of beacon message becomes shorter, but the throughput of TCP is much decreased when the period is too short. It is because the load of WaveLAN increases as the period of beacon message becomes shorter. Their results show that the TCP throughput remains high when that period is kept above 50 msec, but begins to drop significantly as the period is decreased below 50 msec. By taking account of it, we always set the period of beacon message to 50 msec.

B. Comparison between the Base Mobile IP and the Mobile IP with Route Optimization Extension

We investigate how the smooth handoff of the route optimization extension gives the impacts on the performance of TCP. For this purpose, we consider the scenario shown in Fig. 5 where the mobile host goes away from the HA and the correspondent host along the straight line. In this case, the round–trip time of the TCP connection between the correspondent host and the mobile host becomes identical in both Mobile IP protocols as shown in Table I. Thus, we can focus on the investigation of the smooth handoff. The parameter α shown in Table I corresponds to the round–trip time between the FA and the mobile host, which is roughly 8 msec. Figure 6 shows the throughput of TCP under this scenario. The base Mobile IP gives better performance than the route optimization extension, although the smooth handoff is supported in the route optimization extension to reduce the number of packets dropped during the handoff. This result is

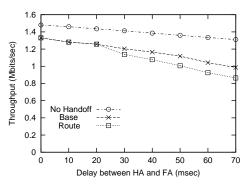


Fig. 6. Effects of the smooth handoff (TCP Reno)

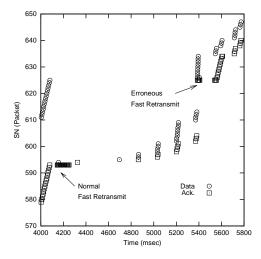


Fig. 7. Erroneous Fast Retransmit by multiple packet loss (TCP Reno)

not an expected one.

To see the cause, we investigate how TCP Reno behaves when the handoff occurs. Figure 7 shows sequence numbers of TCP data and ACK packets for the case where the delay between the HA and the FA is 70 msec. Note that the route optimization extension is used in this case. The handoff occurs after the TCP sender achieves its maximum window size 32 packets, and then 12 packets (594 \sim 605) are dropped from one window of data during the handoff. Other 20 packets (606 \sim 625) forwarded by the old FA arrive at the mobile host successfully. Each time packets not dropped during the handoff arrive at the TCP receiver, it sends an ACK for packet 593. Then, the TCP sender

TABLE I Delays between nodes in the case of the scenario to see the effects of the smooth handoff

| | Delay (msec) between | | | TCP rtt (msec) | |
|------|----------------------|---------|---------|----------------|----------------|
| CH & | ŁНА | HA & FA | CH & FA | Base M-IP | Route M-IP |
| 1 | 0 | 0 | 10 | $20 + \alpha$ | $20 + \alpha$ |
| 1 | 0 | 10 | 20 | $40 + \alpha$ | $40 + \alpha$ |
| 1 | 0 | 20 | 30 | $60 + \alpha$ | $60 + \alpha$ |
| 1 | 0 | 30 | 40 | $80 + \alpha$ | $80 + \alpha$ |
| 1 | 0 | 40 | 50 | $100 + \alpha$ | $100 + \alpha$ |
| 1 | 0 | 50 | 60 | $120 + \alpha$ | $120 + \alpha$ |
| 1 | 0 | 60 | 70 | $140 + \alpha$ | $140 + \alpha$ |
| 1 | 0 | 70 | 80 | $160 + \alpha$ | $160 + \alpha$ |

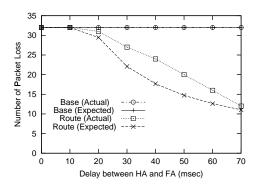


Fig. 8. Relation between number of packet losses and RTT

begins Fast Retransmit upon receiving three duplicate ACKs for packet 593. At this time, ssthresh and congestion window are 16 and 19 packets, respectively. Congestion window grows by one packet upon receiving following duplicate ACKs for packet 593. Note that the TCP sender cannot send new packets even when congestion window becomes larger than 32 packets because it was 32 packets of maximum window size before the Fast Retransmit. ACK for 594 arrives at time 4,325 msec, but this ACK does not cover all of data outstanding prior to the Fast Retransmit so that the TCP sender cannot send new packets. It therefore begins slow-start after the retransmission timeout for packet 595. At time around 5,200 msec, it retransmits 8 packets (602 \sim 609). When packet 605 arrives at the TCP receiver, it sends an ACK for 625 because packets $606 \sim 625$ were already received by the mobile host. This ACK forces the TCP sender to transmit 9 packets ($626 \sim 634$) at full speed. Note that this surge of packets gives worse impacts on the network. Then, the TCP sender transmits packet 626 at time 5,405 msec upon receiving three duplicate ACKs for packets 625 triggered by packets $606 \sim 608$. However, this is an erroneous Fast Retransmit because it is not triggered by packet loss. The TCP sending rate is further reduced by the erroneous Fast Retransmit.

In the case of TCP Reno, an erroneous Fast Retransmit occurs due to the slow–start after the retransmission timeout if the following two conditions hold simultaneously;

- more than three packets are dropped consecutively during the handoff, and
- more than two packets successfully arrive at the TCP receiver after the handoff.

Unfortunately, in the case of the route optimization extension, those conditions are more likely to be met due to its smooth handoff. That is the reason why the performance of TCP is further degraded when the route optimization extension is used. We next investigate the number of packets dropped during the handoff which is closely related to the performance of TCP.

Figures 8 and 9 show the number of dropped packets and the packet loss period t_{loss} for the case of Fig. 6, respectively. As shown in Fig. 9, t_{loss} is proportional to the round-trip time in the case of the base Mobile IP due to its inefficient packet routing. In this case, as we can see from Eqs. (1) and (2), most packets are always probably dropped from one window of data without regard to the round-trip time. It is especially true as the correspondent host is placed close to the HA. From this reason,

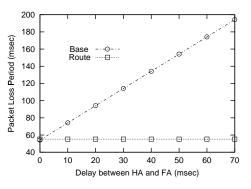


Fig. 9. Relation between packet loss period and RTT

32 packets are always dropped without regard to the round-trip time in the case of the base Mobile IP. Note that the actual number of packets dropped during the handoff can be larger than the theoretical value. It is because packets arrive at the BS in a burst manner. Note that we implicitly assumed in Eq. (1) that the intervals between two packets are equal.

On the other hand, in the case of the route optimization extension, t_{loss} is almost constant without regard to the round-trip time, and t_{beacon} becomes a dominant factor in t_{loss} . It is because the old FA is always placed near the new FA. Thus, as the round-trip time becomes larger than t_{beacon} , the conditions for triggering the erroneous Fast Retransmit are fulfilled in the case of the route optimization extension. In the case of the base Mobile IP, however, the TCP sender always restarts the packet transmissions after the retransmission timeout and no erroneous Fast Retransmit occurs because all of the packets within one window of data are dropped so that the TCP receiver can send no duplicate ACK. That is the reason why the base Mobile IP gives better performance than the route optimization extension in Fig. 6.

From the above results, we can see that the smooth handoff of the route optimization extension is useful only if the round–trip time is much larger than t_{loss} so that no more than three packets are dropped. In that case, the route optimization extension gives better performance than the base Mobile IP because all of the dropped packets are recovered by normal Fast Retransmit and no erroneous Fast Retransmit occurs. Otherwise, in the case of the route optimization extension, the performance of TCP can be further degraded due to the smooth handoff. Note that even when the round–trip time is much larger than t_{loss} , there is a possibility that more than three packets can be dropped because packets arrive at the BS in a burst manner.

In the above, we have discussed the impacts of the smooth handoff for the case of TCP Reno. In the case of TCP Tahoe, erroneous Fast Retransmit also occurs under the same condition. However, erroneous Fast Retransmit occurs consecutively unlike TCP Reno. Figure 10 shows the behavior of TCP Tahoe after the handoff. After 5,200 msec, an erroneous Fast Retransmit occurs every round-trip time until the file transfer is completed, and every packet is transmitted twice, and at most 6 packets are transmitted during one round-trip time.

We describe the reason why such erroneous Fast Retransmit occurs consecutively in Fig. 11. We assume that packets $5 \sim 8$ are dropped from one window of data during the handoff and other packets $9 \sim 12$ are received successfully by the TCP receiver. In this case, the TCP sender retransmits packet 5 upon receiving three duplicate ACKs for packet 4. After two roundtrip times (i.e., in the period T1), the TCP sender receives four ACKs for packet 12 triggered by packets $8 \sim 11$. When receiving the first ACK for packet 12, the TCP sender transmits packets $13 \sim 17$ as response because the congestion window is 5 at this point. Then, it begins slow-start to recover packet 13 upon receiving three duplicate ACKs for packet 12, although packets $13 \sim 17$ are already transmitted before. As a result, the TCP sender receives six ACKs instead of one ACK after one round-trip time. It thus transmits eight packets ($14 \sim 21$) unlike the case of normal Fast Retransmit in which just two packets are expected to be transmitted. Note that packets $14 \sim 17$ are transmitted twice because the TCP sender in slow-start ignores the fact that those packets were transmitted before. From this reason, erroneous Fast Retransmit occurs after one round-trip time, and it in turn triggers another erroneous Fast Retransmit after one round-trip time. In this way, an erroneous Fast Retransmit occurs every round-trip time until the file transfer is completed. After the first erroneous Fast Retransmit, the number of packets transmitted during one round-trip time becomes smaller than before until it becomes 6, and then it is never changed. We can also see that more packets than the congestion window size are transmitted during one round-trip time when an erroneous Fast Retransmit occurs. In the case of TCP Tahoe, if the conditions that erroneous Fast Retransmit occurs are satisfied, its performance is severely degraded as shown in Fig. 12.

C. Impact of Packet Buffering in Mobile IP Based Networks

Figure 13 shows the impacts of the buffering method on the performance of TCP for both versions of TCP. We use the proposed protocol which makes buffering at a BS possible. We assumed the following FIFO scheduling discipline at the buffer; when a packet arrives at the buffer with no space, it is stored in the tail of the buffer and the packet arrived at first is dropped from the head of buffer. Therefore, if the buffer size is smaller than the number of packets dropped, some packets dropped earlier cannot be recovered. On the other hand, if the buffer size

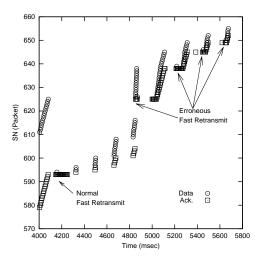


Fig. 10. Erroneous Fast Retransmit by multiple packet losses (TCP Tahoe)




Fig. 11. Example of erroneous Fast Retransmit by multiple packet losses (TCP Tahoe)

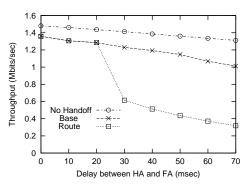


Fig. 12. Effects of the smooth handoff (TCP Tahoe)

is larger than the number of packets dropped, the old BS sends some packets, which are already arrived at the mobile host successfully, toward the new BS after the handoff. Thus, those packets trigger duplicate ACKs at the mobile host. For the figure, we used a buffer that can store 32 packets corresponding to the maximum window size. Therefore, we can store all the packets dropped during the handoff because the number of dropped packets cannot exceed the maximum window size. Other parameters are same as in the case of Fig. 6.

In the case of TCP Reno, the performance is considerably improved by the buffering method. However, as the buffer size becomes larger than the number of packets dropped (i.e, the delay between the HA and the FA becomes larger than 20 msec, see Fig. 8), the improvement of TCP performance is limited. The reason is as follows; some buffered packets were already arrived at the mobile host before the handoff, and those are for-

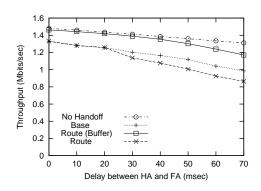


Fig. 13. Effects of the buffering method (TCP Reno)

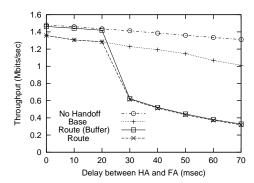


Fig. 14. Effects of the buffering method (TCP Tahoe)

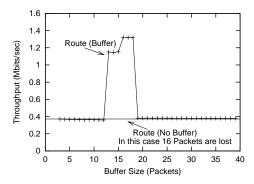


Fig. 15. Relation between TCP throughput and buffer size (TCP Tahoe)

warded again to the mobile host by the old BS. When receiving such duplicate packets, the TCP receiver sends duplicate ACKs to the TCP sender. Thus it begins a Fast Retransmit reducing its sending rate. Therefore, as the delay between the HA and the FA becomes larger (i.e., as the round-trip time of TCP becomes larger), the improvement of TCP performance becomes smaller. After the Fast Retransmit due to duplicate packets, no erroneous Fast Retransmit follows in the case of TCP Reno. On the other hand, in the case of TCP Tahoe, erroneous Fast Retransmit occurs consecutively after the Fast Retransmit. That is the reason why in the case of TCP Tahoe, its performance is not improved by the buffering method when the buffer size is larger than the number of dropped packets.

Finally, let us consider the impacts of the buffer size on the performance of TCP Tahoe in more detail. Figure 15 shows the impacts of the buffer size on the performance of TCP when 16 packets are dropped during the handoff. We can see that the range of the buffer size improving the throughput of TCP is narrow. When the difference between the buffer size and the number of dropped packets is lager than two, the old BS sends more than two packets already received by the mobile host before the handoff, toward the new BS, and thus the TCP receiver on the mobile host sends more than two duplicate ACKs. Then, erroneous Fast Retransmit unfortunately occurs consecutively at the TCP sender like the case that multiple packets are dropped during the handoff. It is a critical problem that the throughput of TCP is not improved by the buffering method even when the buffer size is larger than the number of dropped packets. In the next section, we will discuss some problems of the buffering method in more detail.

IV. IMPLEMENTATION ISSUES OF PACKET BUFFERING METHOD

In this section, we discuss some problems of the buffering method, which will be encountered in implementation of the buffering method. Then, we present possible solutions for those problems.

A. Buffer Size and Duplicate Packets

In the previous section, we have shown that in the case of TCP Tahoe, its performance cannot be improved without an appropriate buffer size. It is true even when the buffer size is larger than the number of packets dropped during the handoff. This is one of problems that should be addressed to make the buffering method feasible. It is because we cannot estimate exactly the number of packets dropped during the handoff even if we can know the round-trip time, the possible maximum window size, and the packet loss period. To solve this problem, it is necessary to satisfy the following two conditions; 1) the buffer size must be larger than the number of packets dropped during the handoff, and 2) the old BS must not send more than two packets already received by the mobile host before the handoff, toward the new BS. We first consider the first condition. The buffer size can be determined as the size of the transmission buffer which is implemented in BS to send packets toward the mobile host. The congestion window size never gets larger than the size of the transmission buffer even if the wireless link is not the bottleneck link of the TCP connection. Thus, the number of dropped packets is always less than or equal to the size of the transmission buffer. The second condition can be satisfied if we manage the buffer for recovering packet losses by using the ACK of TCP or the ACK of the link-layer protocol used in the wireless link. In that case, the old BS can drop the acknowledged packets from the buffer, and thus the mobile host never receives duplicate packets generated by introducing the buffering method.

B. Re-ordering of Packets

When the correspondent host sends the packets, but it does not know the new *care–of address* yet, the old FA forwards those packets to the new FA in the route optimization extension. However, if those packets arrive at the old FA before it completes forwarding of the buffered packets from the old BS, packets could arrive at the mobile host in the wrong order. As a result, duplicate ACKs can be caused by such re–ordering of packets, and TCP performance could be further degraded than the case where the packet buffering is not supported.

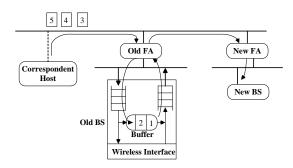


Fig. 16. Packet delivery sequence for avoiding re-ordering of packets

One way to solve this problem is that the old FA forwards those packets to the new FA through the old BS. Namely, as shown in Fig. 16, the old FA sends those packets to the old BS instead of the new FA, and then the old BS puts those packets into the buffer. Finally the packets in the buffer are forwarded to the new FA through the old FA. Then, packets can be forwarded to the new FA in the right order.

C. Congestion in New Foreign Networks

Like most of other works, only one TCP connection has been considered in this paper. However, if other TCP connections exist in the new foreign network and its router employs a simple packet–discard policy such as Random Drop and Drop Tail [16], the buffering method could not be able to recover the packets dropped during the handoff. In that case, the buffer in the router is likely to be fully utilized by the other TCP connections already presented in the new foreign network. Thus, most of the buffered packets forwarded by the old FA may be dropped due to buffer overflow of the router in the new foreign network. Moreover, packets from the other TCP connections can also be dropped due to the buffered packets, and thus the utilization of network becomes worse (i.e., global synchronization [16]).

One way to overcome this problem is to employ Random Early Detection (RED) packet-discard scheme [16]. This scheme was proposed to address a similar problem that happens when a new TCP connection goes through a congested router. However, unlike that case, one window of packets are arrived at the congested router within a short time when the handoff occurs. It is because in addition to the buffered packets, the packets sent by the correspondent host not knowing the new care-of address yet, are forwarded to the new FA by the old FA. Therefore, we must set the parameters of RED scheme to be able to accept a burst correspondent to one window of packets at least. By employing RED scheme, the TCP connection handed over to the new FA, can restart transmission after successful Fast Retransmit without the retransmission timeout when the new foreign network is congested. However, when the new foreign network is heavily congested (i.e., the average queue size of the router is close to the threshold max_{th} [16]), it is better to give up the forwarding of the buffered packets. It is because the router employing RED scheme drops all arriving packets when the average queue size exceeds max_{th} , and thus global synchronization explained in the above may occur. Thus, it is necessary to include a new option field in the binding update message for indicating whether forwarding of the buffered packets are allowed by the new FA or not.

Note that even if the buffering method is not employed, the above problem could occur when the number of packets dropped during the handoff is small so that many packets are forwarded to the new BS after the handoff. Therefore, the provision for addressing the above problem is essential, and it would become more important as the number of mobile hosts and their handoff probability increase.

V. CONCLUSION

We have shown that in most cases, the smooth handoff by the route optimization extension of the current Mobile IP standard cannot prevent the degradation of TCP performance due to handoffs, although it is designed to reduce the number of packets dropped during the handoff. Moreover, we have found that in the case of the route optimization extension, the performance of TCP can be further degraded than the case of the base Mobile IP unless its smooth handoff makes less than four packets be dropped during the handoff. To address such problem, we have proposed a buffering method in which only one base station performs buffering in order to recover the packets dropped during the handoff without the scalability problem. In doing so, we have modified the route optimization extension in order to support buffering of packets at a base station. Finally, we have discussed the problems that should be addressed to recover the packets dropped during the handoff by the buffering method without giving a worse impact on the performance of TCP, and proposed a solution to address those problems.

In this paper, we have not considered other versions of TCP such as TCP New Reno and TCP with SACK (selective acknowledgments) option. If the buffering method is successfully employed, however there is no difference between TCP versions because handoffs become transparent to the transport layer protocols.

REFERENCES

- R. Caceres and V. Padmanabhan, "Fast and scalable handoffs for wireless networks," *Proceedings of the ACM Mobicom*'96, pp. 56–66, Nov. 1996.
- [2] R. Caceres and L. Iftode, "Improving the Performance of Reliable Transport Protocols in Mobile Computing Environments," *IEEE Journal on Selected Areas in Communications*, vol. 13, pp. 100–109, Nov. 1995.
- [3] K. Brown and S. Singh, "M-TCP: TCP for Mobile Cellular Networks," ACM Computer Communications Review, vol. 27, pp. 19–43, Oct. 1997.
- [4] S. Seshan, H. Balakrishnan, and R. H. Katz, "Handoffs in Cellular Wireless Networks: The Daedalus Implementation and Experience," *Wireless Personal Communications*, vol. 4, pp. 141–162, Mar. 1997.
- [5] H. Balakrishnan, S. Seshan, and R. H. Katz, "Improving Reliable Transport and Handoff Performance in Cellular Wireless Networks," *Wireless Networks*, vol. 1, Dec. 1995.
- [6] P. Manzoni, D. Ghosal, and G. Serazzi, "Simulation Study of the Impact of Mobility on TCP/IP," *Proceedings of the International Conference on Network Protocols*, pp. 196–203, 1994.
- [7] A. Bakre and B. R.Badrinath, "I-TCP: Indirect TCP for mobile hosts," Proceedings of the 15th International Conference on Distributed Computing Systems, pp. 136–143, June 1995.
- [8] R. Yavaatkar and N. Bhagwat, "Improving End-to-End Performance of TCP over Mobile Internetworks," *Proceedings of the Workshop on Mobile Computing and Applications*, pp. 146–152, Dec. 1994.
- [9] A. Bakre and B. R.Badrinath, "Handoff and Systems Support for Indirect TCP/IP," 2nd Usenix Symposium on Mobile and Location-Independent Computing, Apr. 1995.
- [10] K. Y. Wang and S. K. Tripathi, "Mobile-End transport Protocol: An alternative to TCP/IP Over Wireless Links," *Proceedings of INFOCOM*, vol. 3, pp. 1046–1053, 1998.
- [11] C. E. Perkins, "Mobile IP," International Journal of Communication Systems, pp. 3–20, 1998.
- [12] H. Balakrishnan, V. N. Padmanabhan, S. Seshan, and R. H. Katz, "A Comparison of Mechanisms for Improving TCP Performance over Wireless Links," *IEEE/ACM Trans. on Networking*, vol. 5, pp. 756–769, Dec. 1997.
- [13] C. E. Perkins, "IP Mobility Support version 2," draft-ietf-mobileip-v2-00.txt, 1997.
- [14] C. E. Perkins, "Mobile IP," *IEEE Communications Magazine*, pp. 84–99, May 1997.
- [15] C. E. Perkins and D. E. Johnson, "Route optimization in Mobile-IP," draftietf-mobileip-optim-08.txt, 1999.
- [16] S. Floyd and V. Jacobson, "Random Early Detection Gateways for Congestion Avoidance," *IEEE/ACM Trans. on Networking*, vol. 1, pp. 397– 413, Aug. 1993.